
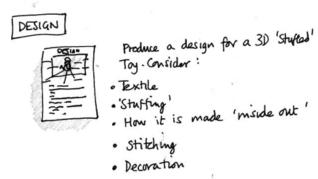
<u>Design Technology Subject Knowledge Bank</u> <u>Year 5: Textiles</u>



<u>Vocabulary</u>	<u>Definition</u>
Over Stitch	A stitch to make a hem or ornamental edge.
Applique	To decorate (a garment or larger piece of fabric) with pieces of fabric to form pictures or patterns.
Stuffing	padding used to stuff cushions, furniture, or soft toys.
Accurate	Be correct in all details; exact
Product	An article or substance that is manufactured or refined for sale
Sample	A small part or quantity intended to show what the whole is like








- Look at a variety of textile products stuffed toy. Would they meet our design brief-Critically evaluate.
- Look at stitching, decorations, stuffing- come up with annotated drawing of the chosen product.
- Discuss the order in which the textile item would be made.



Investigate a range of 'addly toys' Examine and evalual.

Examine stilching , sewing type and user. Produce annotated diagram and witten evaluation.

Stitches



<u>Design Technology Subject Knowledge Bank</u> <u>Year 5: Textiles</u>

